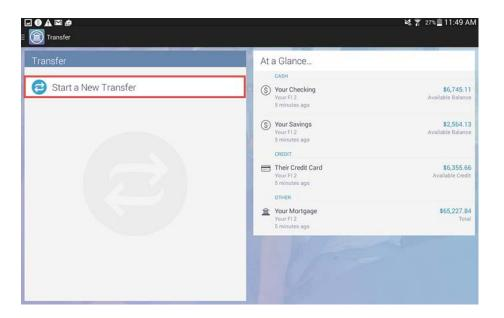
Transferring Funds

Use these instructions to transfer funds from one account to another.

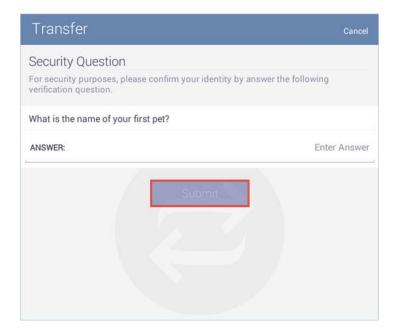
1. Open the app menu and tap **Transfer**.



2. Tap Start a New Transfer.



- 3. Answer the security question and tap Submit.
 - Not all financial institutions require you to use security questions. If you do not have security questions, skip this step.



4. Tap the account you want to transfer funds from, and then tap an account for the destination.

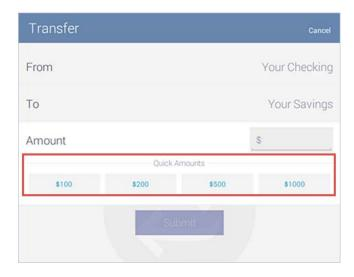




5. Enter the transfer amount in the Amount field.



Use **Quick Amounts** to make quick transfers without typing.



6. Tap **Submit**, and then tap **Approve**.

