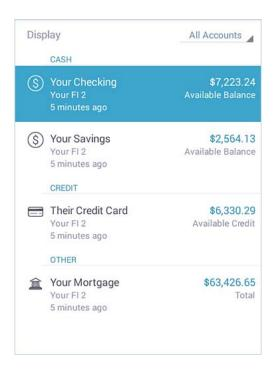
## **Account Aggregation**

Review several financial accounts within seconds!



Banno Mobile consolidates information from several financial accounts in a convenient mobile interface. Freedom mobile includes information from the user's primary account, and other associated accounts at the primary financial institution.



We store aggregated information securely, and we never pass information to a third party or another financial institution.

## Aggregation for External Accounts

Freedom mobile provides account aggregation for many top financial institutions, allowing the app to present a comprehensive view of a financial portfolio.



Sorry, but if a financial institution does not appear in our list of aggregated institutions, you may not add accounts from that institution.

Aggregated accounts have the same balance, transaction enrichment, and alert functionality that users experience with their primary accounts.



Users cannot move money with external accounts unless they can do so through Freedom's online banking website.

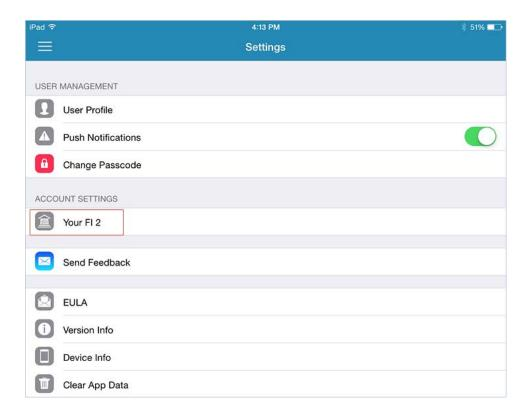
After using account credentials to add an external institution to Banno Mobile, you see all accounts associated with the login credentials.

## Adding an External Institution to Your Accounts

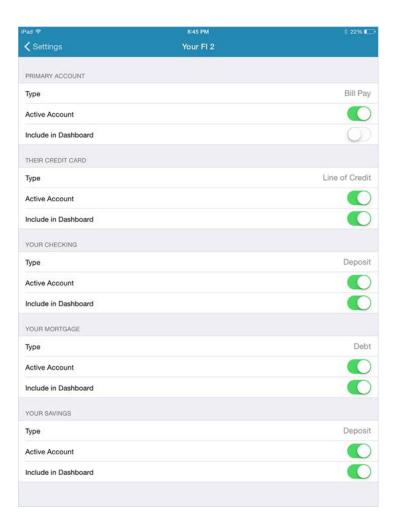
- 1. If iOS, tap **Accounts** on the menu. If Android™, find the **Accounts** card on the **Dashboard**.
- 2.  $_{\text{Tap}} + _{.}$
- 3. Enter the financial institution's name in the **Search for Institution** field.
- Select your financial institution and enter your online banking credentials in the Username and Password fields.
- 5. Tap Continue.

## Turning off an External Account

- 1. Tap **Settings** from the menu.
- 2. Tap your financial institution's name.



Turn off an account by tapping the check box (Android™) or toggle (iOS) next to it.



You may not completely remove accounts from the app. Contact us at 800-440-4120 for more details.